

PERSONALIZATION



DISTINCTIVE FEATURES

- Be proud of your brand and show off your colors!
- Display your logo, employee names or a slogan
- Highly durable printing process for an immaculate finish
- Existing panels can be replaced with new personalized panels
- Easy to clean

STAND OUT FROM THE COMPETITION!



PERSONALIZATION

IDEAL FOR A RANGE OF ENVIRONMENTS

SERVICE COUNTERS



TECHNICIAN WORKCENTERS

and professional image can make all the difference with your customers. That's why Rousseau offers a personalization service for painted or stainless steel panels installed on GT workstations, service advisor desks and corner service counters.

SMALL DETAILS
THAT MAKE A BIG IMPACT!

Panels can be personalized with a logo, an employee's name or even a slogan. Personalization is performed using digital printing with UV ink. This tried and tested process ensures an exceptional finish for maximum visual impact.


Your customers will be impressed, and your staff will be proud to work in an environment that reflects their professionalism.


Projecting the right image for your business is crucial. A smart

Be proud of your brand and show off your colors!



RECEPTION DESK / SERVICE ADVISOR DESK





PAINTED OR STAINLESS STEEL PANELS

Both painted and stainless steel panels can be personalized

ENDLESS COLOR POSSIBILITIES

With digital printing you have millions of colors to choose from

REPLACE EXISITING PANELS

Contact us for more details

EASY TO CLEAN

Painted: all-purpose cleaner Stainless steel: special stainless steel cleaner

CENTERED VISUAL ELEMENTS

For maximum impact, the design is always centered (vertically and horizontally). For high-quality, professional results, we need logos in vector format (ai, eps or PDF file). See overleaf for more details.



DIFFERENT SIZES

The size of the design varies based on the dimensions of the product

DID YOU KNOW?


Printing with endless color possibilities is available on our painted panels. These panels are available in 20 standard colors.













THINK INNOVATION DURABILITY QUALITY


FILE FORMAT REQUIRED

There are two types of image formats: raster formats (JPEG, GIF, PNG, etc.) and vector formats (AI, EPS).

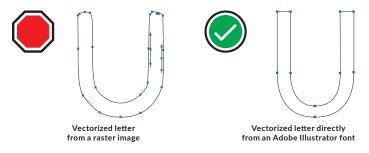
To create a printed panel, we need to receive a file in vector format from you.

WHAT IS A VECTOR FILE?

A vector file is a file format containing geometric shapes based on mathematic equations. Unlike a raster image, vector images can be resized to any size while retaining perfect image quality and never becoming pixelated. The best-known software that creates vector images is Adobe Illustrator.



Note that pasting a raster image into an Adobe Illustrator file will not magically convert the image to a vector format. Furthermore, the Adobe Illustrator tool to vectorize a raster image is unfortunately not yet mature enough and will usually distort logos and typography. We therefore strongly discourage you from using this tool.



WHERE CAN I GET MY LOGO IN VECTOR FORMAT?

The graphic design company who produced your logo should have a version of your logo in vector format. Most companies will give it to you after it is designed, as it will be used to produce signs, business cards, advertisements, and many print and web products.

If you can't obtain this file for any reason and you only have a raster image of your logo, we strongly suggest you find a graphic designer who can recreate your logo with appropriate professional software. Note that it is also important that the fonts are converted into shapes, because there are thousands of fonts and we can't obtain all of them, unfortunately.

Serving you well is our top priority. Please don't hesitate to contact us for more information or if you want us to check your logo.

For more information, contact our representative:



ROUSSEAU METAL INC.

105, avenue de Gaspé Ouest Saint-Jean-Port-Joli (Québec) GOR 3GO CANADA

DISTRIBUTORS 1.800.463.4271 **END USERS** 1.866.463.4270 FMAII info@rousseau.com



Printed in Canada